

# A year of BizInt Smart Charts for Patents

the best new features of 2021



THE JOURNEY CONTINUES

John Willmore, BizInt Solutions
26 January 2022



## Today's Topics

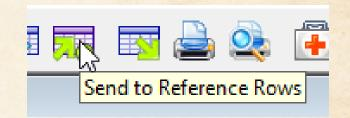
- Reference Rows changes
- Color Code Cells
- Hit Term Highlights
- STNext BizInt export
- Q&A

### Common Patent Family

- New behavior: Automatically identified when charts are combined or updated
- This was a major training issue in the past
- If you are modifying the common patent family, do it after combine/update

### Reference Rows Workflow Changes

- You can Send To Reference Rows at any time
- Chart does not need to be saved
- Chart can come from a single database
- No wizard



Я	Co	mbined: MCC Combined - March 2021								
		Drug Name	Common Drug Name	Database	Developer	Highest Phase (Normalized)	Therapeutic Activity	Route of Admin	Update Date	
	1	ADUS-100	ADUS-100	GlobalData Drugs	Chinook Therapeutics Inc	Discontinued 🗸 🥏	L03AX Other immunostimulant	Intratumor  Intravesical	2020-11-26 🥝	
	2	ALRN-6924 🤡	ALRN-6924	GlobalData Drugs	Aileron Therapeutics Inc	Phase 2	L01XX Other antineoplastic   agents	Intravenous 🥝	2021-03-04 🤡	
	3 a	nogapendekin alfa	ALT 803	GlobalData Drugs	Altor Bioscience LLC 🥏	Phase 3	J05AR Antivirals for treatment of HIV infections, combinations L03AC Interleukins	Intraperitoneal  Intravenous Intravesical Parenteral Subcutaneous	2021-03-25 🤣	
	3 b	Inbakicept - ImmunityBio	ALT 803	Adis R&D Insight	Altor BioScience Corporation (Originator) NantKwest (Originator)	Phase 2/3	J1X (Other Antibacterials) J5 (Antivirals for Systemic Use) L1X (All Other Antineoplastics) L1X9 (All other antineoplastics) L3A (Immunostimulating Agents Excluding Interferons)	Intraperitoneal Intravesicular IV Parenteral SC	2021-03-11	
	_	ALT 002	ALT 002	Citalina	Alter Die Seienen	Dhoop 2	Funion protein	Injectoble	2020 42 24	

## Reference Rows Workflow Changes

Let's see that in action

### Reference Rows Appearance Changes

New Selection Glyphs

Singleton rows have simple row numbers

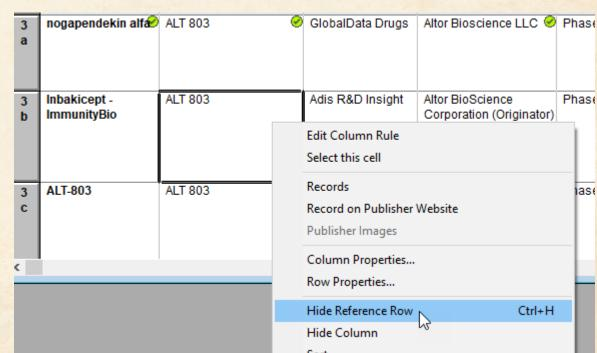
Source rows now have a letter instead of a decimal number

Combined: MCC Combined - March 2021

		Drug Name	Common Drug Name	Database	Develope	
	1	ADUS-100	ADUS-100	GlobalData Drugs	Chinook Thera Inc	
	2	ALRN-6924 🤡	ALRN-6924	GlobalData Drugs	Aileron Therape	
S. C.	3 a	nogapendekin alfæ	ALT 803	GlobalData Drugs	Altor Bioscience	
	3 b	Inbakicept - ImmunityBio	ALT 803	Adis R&D Insight	Altor BioScienc Corporation (Or NantKwest (Ori	
		ALT OOS	ALT 000	Citalina	Alter Die Ceiene	

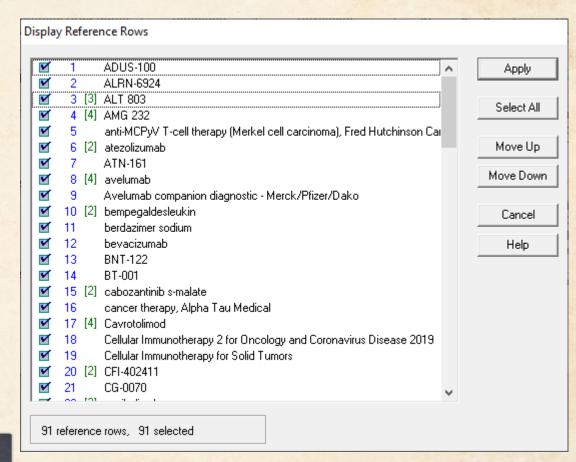
### Hide Reference Rows

- The #1 most requested feature in BizInt Smart Charts is now
  - here! Hide Reference Row
- Right click on any component row in a Reference Row to hide the entire group.
- All rows are hidden when you return to Smart Charts



### View | Reference Rows

- With View | Reference Rows you can hide, show, and rearrange the Reference Rows in your chart
- The green number on some rows is the number of visible source rows in the group.



### Reference Rows Behavior Changes

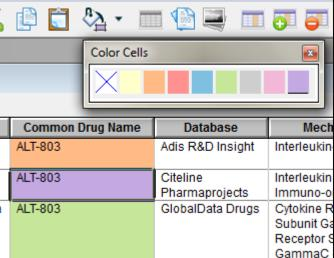
- Hidden source rows are now part of reference rows
- Hidden moves will move with the selected row (when you return to BizInt Smart Charts)
- Hide/unhide of reference row could bring back source rows which were previously hidden

 Learn more about the new Reference Rows features at bizint.com/support/use/RR\_New\_Workflow.php

### Color Coding Cells

- The old "Highlight Cell" feature is now "Color Code Cells"
- Color chooser to directly select a color (or clear)
- "Color Code Cell" toggles the selection to the color or clear (same behavior with the button)
- Color Codes survive Combine Charts operation color of the "key" chart is retained

bizint.com/support/use/color\_coding\_cells.php

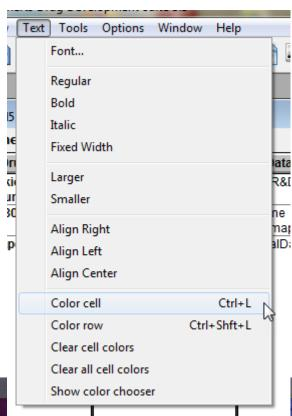


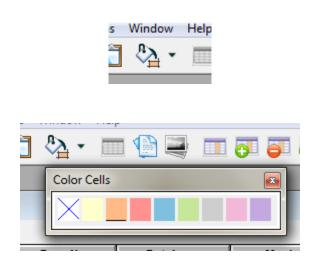
Software for Business Intelligence

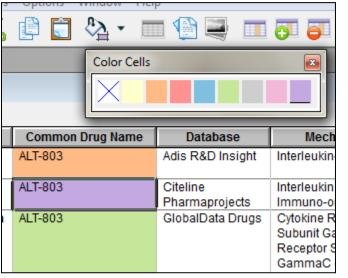
BizInt Smart Charts

 Choice of eight colors for color coding added in Version 5.5







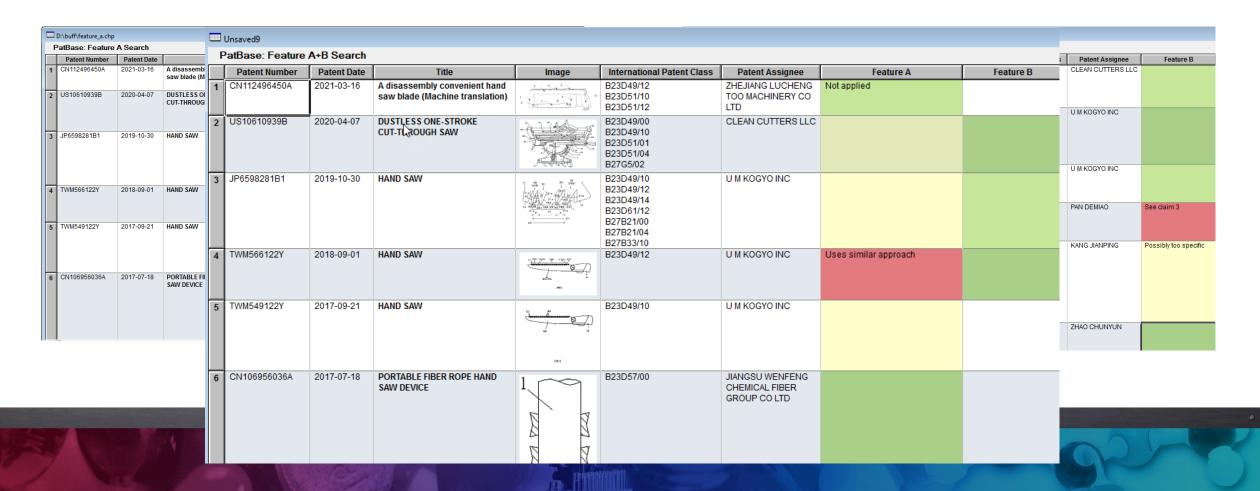


### **Color Coding Cells**

### BizInt Smart Charts

### for Patents

Use color coding in user-added columns when combining charts



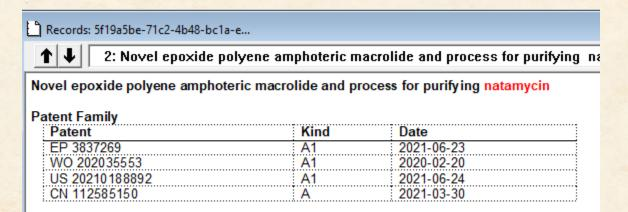
## Hit Term Highlights

- Added support for hit term highlights in version 5.6.1
- Only available in the BizInt exports from STNext and Orbit.com
- Appear in the backing records
- Appear in record exports
   (including claims in summary records exports)

• bizint.com/support/use/hit\_highlight.php

## Hit Term Highlights

Smart Charts records



Exports

| Record 2 of 72 | Publisher Version | Back to chart |
| Novel epoxide polyene amphoteric macrolide and process for purifying natamycin
Patent Family	Patent	Kind	Date
EP 3837269	A1	2021-06-23	
WO 202035553	A1	2020-02-20	

www.bizint.com

2021-06-24

2021-03-30

US 20210188892 A1

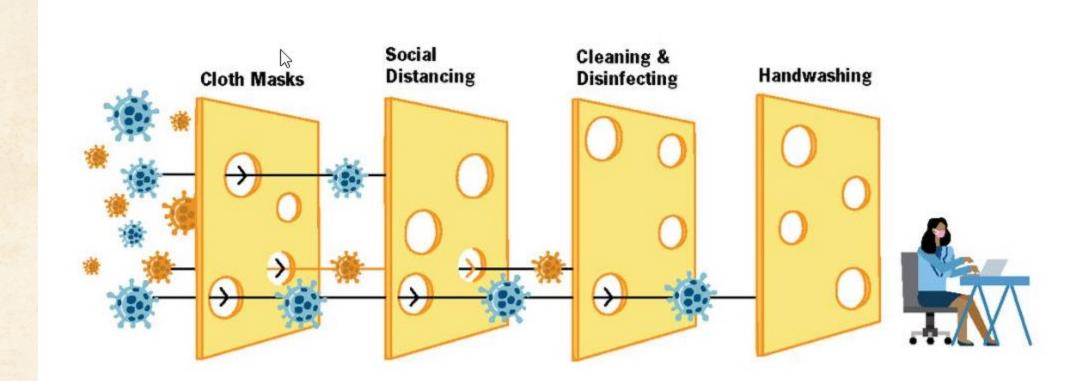
CN 112585150

### STNext BizInt Export

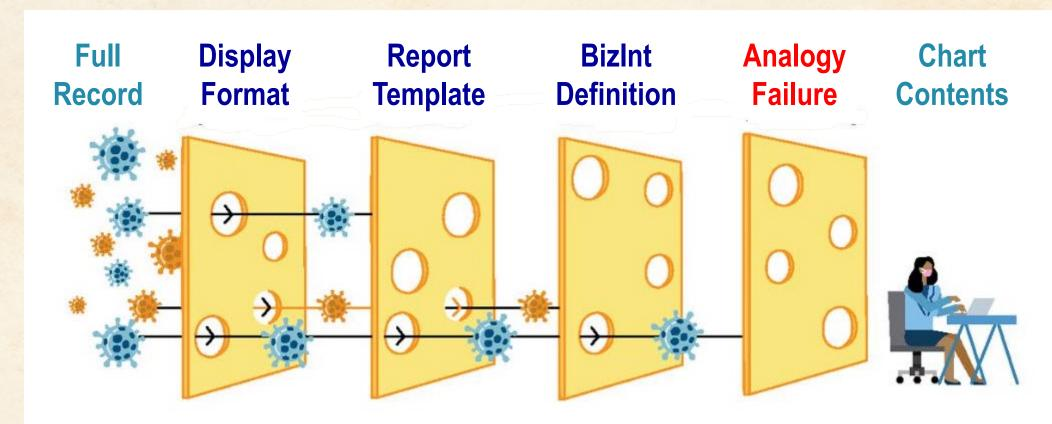
- New BizInt report format available on STNext
- Supported in Version 5.6
- More reliable field extraction
- Includes hit term highlights
- Can select answer sets, display commands, records

bizint.com/support/create/stnext.php

# COVID-19 Defense (2020 version)



### STNext Reports (2022 version)



### STNext Reports - Caveats

- RTF transcripts are still supported on STNext
   But some future files may only work via the BizInt export
- A field displayed in your transcript will only appear in your BizInt chart if the STNext report template passes it through
- Beware of some common issues:
  - claims are not included in the standard Patent template
  - "Title" template item does not include TIEN, TIDE, TIFR

### And...

- Added support for INFULL, JPFULL, KRFULL, RUFULL
- Cleaned up Claims in all full text files
- Working on an update to MARPAT

Expect a new release in the next week with some bug fixes

### **VP-SCE** Version 12

- VP-SCE Version 12 is now available
- Some of the new visualizations and features in V.12
- Visit our webinars page

#### Past Webinars (with recordings)

We have presented webinars showcasing the variety of data types supported by the BizInt Smart Charts family. You can find links to recordings of past webinars by data type below. Or you can **browse our full collection of recorded webinars**.

- ▶ Patents and IP Sequences
- Drug Pipelines
- Clinical Trials

### **▼ Analysis & Visualization**

 What Can You Do with VantagePoint - Smart Charts Edition v12?

November 2021 | Recording

- Build the bullseye with VP-SCE v11
   January 2020 | Recording
- Learn the Key Features of VP-SCE v.11 by Creating a Trials
   Piano Chart

December 2019 | Recording, Handout





